

Dr Elmira GURBANOVA, VMC coordinator

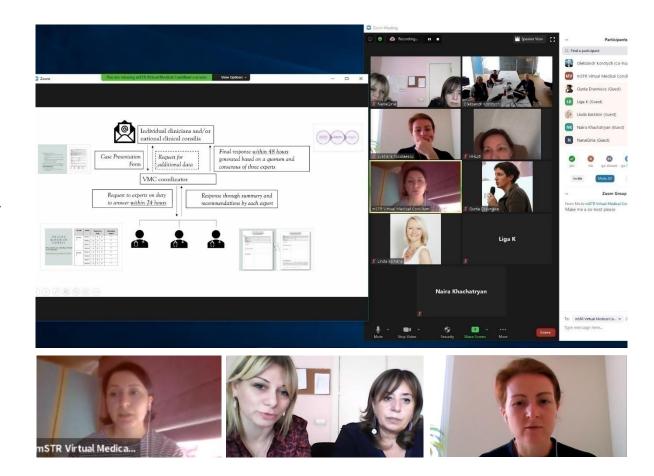
14th webinar of the Virtual Medical Consilium (VMC) of the WHO Regional Office for Europe. 1 April 2022



Virtual Medical Consilium (VMC)

Since 01.10.2020 WHO EURO is providing technical support through a VMC:

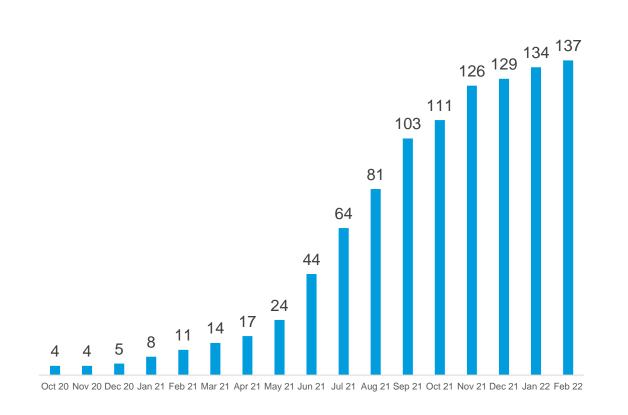
- Management of complicated clinical TB cases.
- Management of patients treated within operational research with modified all-oral shorter treatment regimens and BPaL
- Clinical capacity-building through monthly webinars
- > Fostering good clinical care in the region.



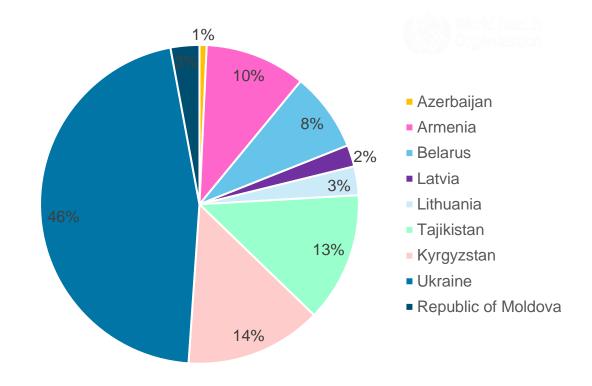
VMC consultations



Cumulative number of consultations



Consultations by country, %

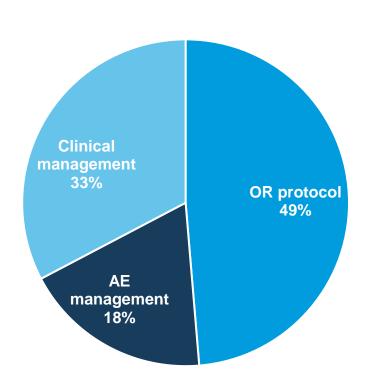


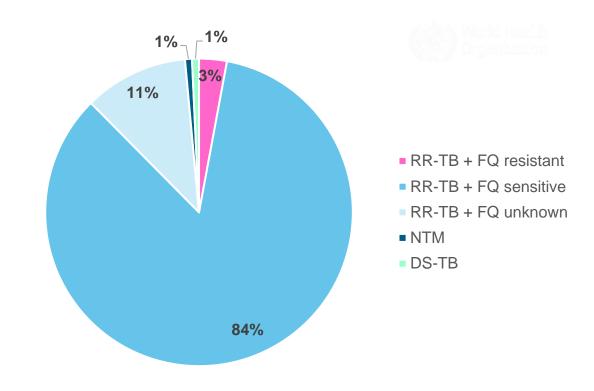
Average response time - 39 h (22h – 48h)



Average age of patients – 40 y.o. (3 month old – 82 y.o.)

14% pediatric cases; 16% HIV co-infection





Case presentation and VMC response



VMC members

Dr Alena Skrahina

Dr Elmira Berikova

Dr Gunta Dravniece

Dr Kai Blondal

Dr Linda Barkane

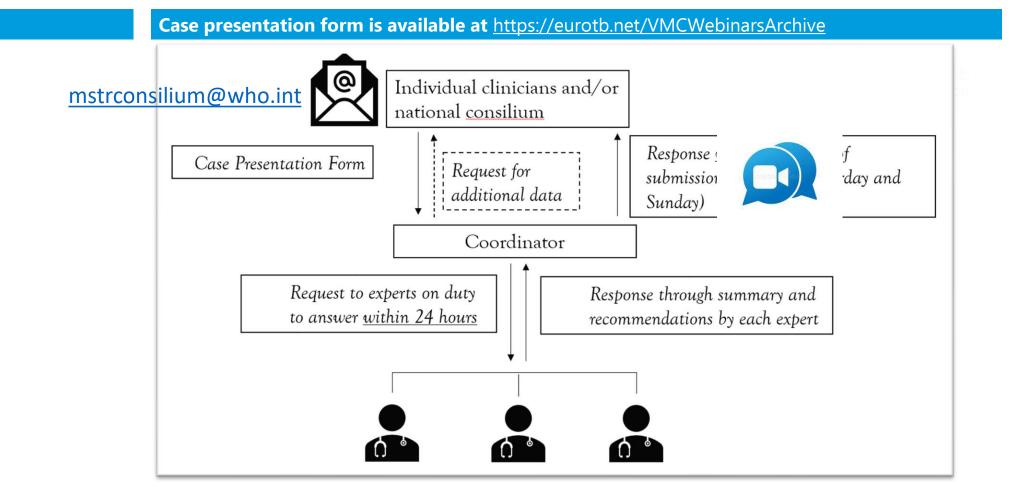
Dr Liga Kuksa

Dr Nana Kiria

Dr Naira Khachatryan

Dr Nino Lomtadze

Dr Elmira Gurbanova (Coordinator)



Case presentation form



Page 1 VIRTUAL MEDICAL CONSILIUM CASE PRESENTATION FORM Country Date of birth (MM/YYYY) Gender Presented by Date of presentation (Case (new/previously treated); site of disease (pulmonary/extrapulmonary); HIV test result and date; contact history; current condition, treatment regimen, response and adherence; question to the Virtual Medical Consilium and management proposed by treating clinician)

revious		reatm					logim e									Outon			
ate start	ea		Date	stopped		-	legime	n							_	Outco	ime		
						\perp													
						+									\dashv				
mear ar Month o		lture i Date					and di Date o	f											
reatmen		sam		Smear	result		sampl		Cultur	e resu	lt								
BL	\perp																		
1	_										4								
2	+					┡					4								
3	+					⊢					-								
	+					\vdash					+								
	+					\vdash					+								
	\top										1								
	-																		
	\pm																		
IST rocu	lte (n	honot	umic a	nd/orr	nolog	ular)	at ha	colin	a (BL) and	durin	a tro	itmon	+ .					
		henot											tmen		nac	n.i	Lzd	Cfz	Dlm
onth of atment	Dat			nd/orr	nolec	ular)	at ba	selin Z	e (BL)	and Am	durin			t: Cs	PAS	Bdq	Lzd	Cfz	Dlm
onth of atment BL	Dat	e of											Eto/		PAS	Bdq	Lzd	Cfz	Dlm
onth of atment BL	Dat	e of											Eto/		PAS	Bdq	Lzd	Cfz	Dlm
1 2	Dat	e of											Eto/		PAS	Bdq	Lzd	Cfz	Dim
BL 1 2 3	Dat	e of											Eto/		PAS	Bdq	Lzd	Cfz	Dlm
onth of atment BL 1 2	Dat	e of											Eto/		PAS	Bdq	Lzd	Cfz	Dim
BL 1 2 3	Dat	e of											Eto/		PAS	Bdq	Lzd	Cfz	Dim
BL 1 2 3	Dat	e of											Eto/		PAS	Bdq	Lzd	Cfz	Dim
BL 1 2 3	Dat	e of											Eto/		PAS	Bdq	Lzd	Cfz	Dim
BL 1 2 3	Dat	e of											Eto/		PAS	Bdq	Lzd	Cfz	Dim
onth of atment BL 1 2 3	Dat	e of aple	Labr	nethod									Eto/		PAS	Bdq	Lzd	Cfz	Dlm
BL 1 2 3	Dati san	e of uple	Lab r	nethod		R		Z	S		Lfx	Mfx	Eto/		PAS	Bdq	Lzd	Cfz	Dim
onth of atment BL 1 2 3	Dat	e of uple	Labr	nethod	Н	R	E	Z	S	Am	Lfx	Mfx	Eto/		PAS	Bdq	Lzd	Cfz	Dim
onth of atment BL 1 2 3	Dati san	e of uple	Lab r	nethod	Н	R	E	Z	S	Am	Lfx	Mfx	Eto/		PAS	Bdq	Lzd	Cfz	Dim
onth of atment BL 1 2 3	Dati san	e of uple	Lab r	nethod	Н	R	E	Z	S	Am	Lfx	Mfx	Eto/		PAS	Bdq	Lzd	Cfz	Dim

	nd summary (includ	ling QTcF)):		
D. Charty David	dates and summan			
b. Cliest A-Ray	uates and summar	у).		
C. Other tests (dates and summary	1):		
D. The most rec	ent clinical/biocher	mical laborat	tory results:	
	ent clinical/biocher Parameter	nical laborat Result		In case of abnormal result, please, indicate baseline and
			Unit	In case of abnormal result, please, indicate baseline and results in dynamics
				In case of abnormal result, please, indicate baseline and results in dynamics
	Parameter			
	Parameter Hb			
	Parameter Hb WBC			
	Parameter Hb WBC PLT			
	Parameter Hb WBC PLT RBC			
	Parameter Hb WBC PLT RBC Creatinine			
	Parameter Hb WBC PLT RBC Creatinine eGFR			
	Parameter Hb WBC PLT RBC Creatinine eGFR K			
	Parameter Hb WBC PLT RBC Creatinine eGFR K Mg			
	Parameter Hb WBC PLT RBC Creatinine eGFR K Mg Na			
	Parameter Hb WBC PLT RBC Creatinine eGFR K Mg Na Bilirubin			
	Parameter Hb WBC PLT RBC Creatinine eGFR K Mg Na Bilirubin ALT			
	Parameter Hb WBC PLT RBC Creatinine eGFR K Mg Na Bilirubin ALT AST			
	Parameter Hb WBC PLT RBC Creatinine eGFR K Mg Na Bilirubin ALT AST Albumin			
	Parameter Hb WBC PLT RBC Creatinine eGFR K Mg Na Bilirubin ALT AST Albumin Glucose Lipase If HIV+			
	Parameter Hb WBC PLT RBC Creatinine eGFR K Mg Na Bilirubin ALT AST Albumin Glucose Upase If HIV+ CD4			
	Parameter Hb WBC PLT RBC Creatinine eGFR K Mg Na Bilirubin ALT AST Albumin Glucose If HIV+ CD4 If HIV+			
D. The most rec	Parameter Hb WBC PLT RBC Creatinine eGFR K Mg Na Bilirubin ALT AST Albumin Glucose Lipase If HIV+ VL			
	Parameter Hb WBC PLT RBC Creatinine eGFR K Mg Na Bilirubin ALT AST Albumin Glucose Lipase If HIV+ CD4 If HIV+ VL Hepatitis C test			
	Parameter Hb WBC PLT RBC Creatinine eGFR K Mg Na Bilirubin ALT AST Albumin Glucose Lipase If HIV+ VL			

27/05/2023 | Title of the presentation 6

VMC webinars



Available at https://eurotb.net/VMCWebinarsArchive

Introduction to mSTR OR and work of VMC

Linezolid-related AEs and its management

MDR/RR-TB and Hepatitis C co-infection

TB and Diabetes
Mellitus

DR-TB and HIV coinfection

BPaL regimen

Good clinical practice within mSTR

Alcohol dependance and MDR/RR-TB

Cardiotoxicity and TB

TB and COVID-19

TB in prisons

MDR/RR-TB and management of kidney failure

AEI in mSTR OR: Myelosuppression

Summary



To make a request to the Virtual Medical Consilium (VMC), send an email with a Case Presentation Form to mstrconsilium@who.int

If large files (over 5 MB) are shared, we recommend uploading these files to the cloud: http://eurotb.net/ConsFilesUpload. To do so, a new user must register through the following link: http://eurotb.net/ConsInviteFiles

Make sure that all submitted documents do not contain patient personal data (full name, address of residence and contact information). If you send results of the laboratory tests or radiography examinations (chest x-rays, CT scans, etc.), patient personal data must be deleted (protected).

In case of any additional questions, please, contact mstrconsilium@who.int

27/05/2023 | Title of the presentation 8



WHO Regional Office for Europe

UN City Marmorvej 51 Copenhagen Ø Denmark



WHO_Europe



facebook.com/WHOEurope



instagram.com/whoeurope



youtube.com/user/whoeuro



World Health Organization

REGIONAL OFFICE FOR Europe



Organisation mondiale de la Santé

BUREAU RÉGIONAL DE L' Europe



REGIONALBÜRO FÜR Europa



Всемирная организация здравоохранения

Европейское региональное бюро